

Coffee machines







COFFEEMAR XL 46

The Coffeemar XL 46 model has been specially designed to offer a **large takeaway coffee**, and to enable the dispensing of **two types of coffee in the same machine**. Applying the technology developed by Jofemar for its Coffeemar machine range, which allows all the quality of the coffee beans to be extracted, and includes the best presentations for a vending machine.







ANTI-VANDALISM PLATE CLOSURE



J-SUITE



MONITORED WATER DISTRIBUTOR, NO SOLENOID VALVES



CUSTOMIZED SETUP TO SUIT YOUR REQUIREMENTS



CAPACITIVE KEYBOARD



PAYMENT SYSTEMS WITH WALLET AND CARD HOLDER




FINGERPRINT-RESISTANT STAINLESS STEEL

Main features

MACHINE NAME	Unpacked MEASUREMENT	WEIGHT	CONSUMPTION	SERVICES	CANISTER	MIXER	PAYMENT METHOD
COFFEEMAR XL 46 CTG	1.830 x 755 x 584 mm	170 kg	230V/2600W	500	6 cabinet + sugar + 2 coffee beans	4	Configurable
COFFEEMAR BLUETEC XL 46 CTG	1.830 x 755 x 584 mm	170 kg	230V/2600W	500	6 cabinet + sugar + 2 coffee beans	4	Configurable





FEATURES

- Pressure valve in group of delivery to maintain constant pressure throughout the delivery cycle.
- Motorized water distributor without solenoid valves.
- Aluminium boiler with resistance and encapsulated probes, without contact with water (avoiding O-rings and limescale creation).
- Extractor for glasses up to 80mm in diameter and 117 mm high, 350 ml.
- **Delivery of lids for the glass**, with the possibility of pre-selection of these and surcharge in price.
- Adjustable brush dispenser between 75 mm and 115 mm long.
- Mixing circuit self-washing, product output: manual or automatic (programmable).
- System for adding anti-steam sugar directly to the glass.
- Constant **temperature control** in the water boiler.
- · Braking at the exit gate.
- Easy cleaning and maintenance of removable elements.
- Express delivery speed (programmable).
- **Double dispensing group** with the option of simultaneous operation with the same type of coffee, the option of two different types of coffee or the option of coffee and tea on a leaf.

DESING

Our Coffeemar XL46 machine has a perfect combination of innovation and modern aesthetics. Its double dispensing group, two coffee tanks and double water circuit stand out, which combined allow you to offer a coffee of up to 16 gr, dispensed in up to 350ml of water, in less than 30 seconds.

- Furniture in steel treated against corrosion and **anti-vandal closure** with integrated door in the cabin.
- **Front in tempered glass** embedded in metal, without access to the side edges and capacitive keyboard in the Bluetec option.
- Capacitive keyboard in the Bluetec option and membrane keyboard in the Coffeemar XL 46 option.
- · Independent recovery key, backlit.
- Product collection drawer illuminated with white LED and with the option to be controlled.

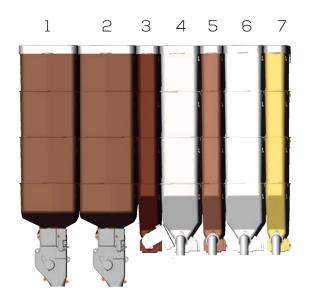


OPTIONS

- Extractor for glasses up to 80mm in diameter and 117mm high, 350ml.
- **Self-contained water kit** (one or two tanks of 25 l each).
- Water filters: water softener or flavor filter.
- **Delivery of lids for the glass**, with the possibility of pre-selection of these and surcharge on the price.
- Possibility of having 2 containers of grain + 6 of soluble + the container of sugar.
- Palette dispenser.

PROGRAMMING

- Option to extract data with J-SUITE via J-LINK.
- It incorporates a display module where product information can be displayed.
- DEX connector as the only solution for **accounting and telemetry extraction**.
- **Programming button** to access the different menus of the machine.
- Interactive adjustment of programming options using the machine's own graphic display.



	CANISTER	CAPACITY (gr)	SERVICES	
1	COFFEE BEANS	3.736	530	
2	COFFEE BEANS	3.736	530	
3	CHOCOLATE	2.020	115	
4	MILK	2.770	334	
5	DECAFFEINATION	780	480	
6	OPTIONAL (Matcha tea, Broth, Chamomile)	-	-	
7	TEA	2.460	375	
	SUGAR	4.620	-	

^{*}This information is general because it depends on the programming and the product extracted.




TELEMETRY





Our Jofemar electronic system J-LINK offers a wide range of functionalities to all our machines. One of them is the ability to use J-SUITE, our comprehensive and unified solution for machine management that allows you full control of the machine from anywhere in the world.



ADVANTAGES

- Compatibility across all Jofemar machines; you can use J-SUITE on all our products.
- Total stock control.
- Remote machine control from your computer, tablet, or mobile device.
- Compatible with other payment systems.
- Option to have a closed circuit card reader.
- Compatible with non-Jofemar machines through standard protocols.
- Control of product weight, cups and pallets.
- Control of product weight, cups and pallets.
- Control of product compositions.



COST CUTTING



REAL-TIME STOCK CONTROL



CUSTOMER SATISFACTION



AGILITY IN ACCOUNTING



OPERATIONS ENHANCEMENT



ADMINISTRATIVE OPTIMIZATION



ENHANCED INFORMATION SECURITY



Innovation technology

Reliability



Ctra. Marcilla km 2 31350 Peralta · Navarra · España

Tel. +34 948 75 12 12

Fax +34 948 75 04 20

nacional@jofemar.com

www.jofemar.com





100% Jofemar

Technology





